

## Connecting with CorrigoPro

Managing Tiles and Creating Connections

## During this tutorial we will cover...

- Logging into CorrigoPro Desktop
- The Company Profile tile
- Creating your free ad (promo)
- Editing your services
- Smart Zones
- The Membership tile
- The CorrigoPro tile

- Settings and email notifications
- Our Cru
- CruMembers and CruLeads
- Our Subs
- Our Customers
- CruChats

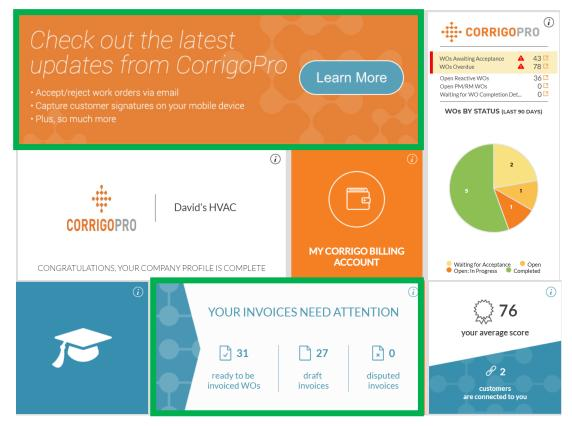
## Log into Your CorrigoPro Desktop

CorrigoPro Desktop login page URL- https://login.corrigo.com/connect/login

CORRIGOPRO Desktop	James Favreau 🕶
Log into your CorrigoPro Desktop using the email address and password you set up during registration	ML test@Corrigo.com   WORD ••••• MEMBER ME COCN YOUR PASSWORD? **COGIN**
© 2017 CORRIGO INCORPORATED. ALL RIGHTS RESERVED.	SUPPORT PRIVACY POLICY TERMS OF USE

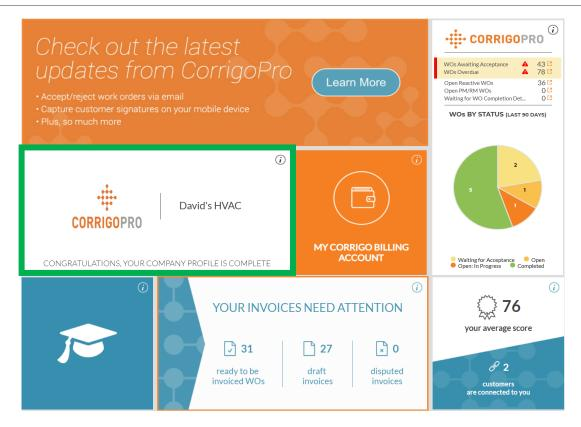
## Your CorrigoPro Desktop

#### Logging in, you will arrive at the CorrigoPro Desktop



Each of the tiles, when clicked on, will bring you to a specific section of the CorrigoPro Desktop Invoice tile only displayed for "ADMIN" users

### **The Company Profile Tile**



Let's look at the Company Profile tile

Click on the tile to access your Company Profile Profile

## **Managing Your Company Profile**

Here you will be able to add a company logo and change your company name

Click on "EDIT" in the Business Overview section to enter details of the services your company provides

To enter or edit your physical location and contact information, click on "EDIT BRANCH INFO"

•	Canada Test Pro
CORRIGOPRO	
CHANGE COMPANY LOG	O CHANGE COMPANY NAME
Business Overview	π
Multi-service provider. Going above an	d beyond to address any and all of our customers' needs.
TAXPAYER IDENTIFICATION NUMBER (TIN) **	****255 <b>EDIT</b>
WHAT IS A TIN NUMBER	
Branches	EDIT BRANCH INFO
PROMO	CREATE YOUR FREE AD
PHONE	
EMAIL	
FAX	
WEB SITE	
ADDRESS	
SERVICES	Electrical EDIT
SMART ZONES	Western Australia EDIT

HOW DO I ADD ANOTHER BRANCH?

## **Managing Your Company Profile**

Here, you can edit your company phone number, email, website, and physical address details

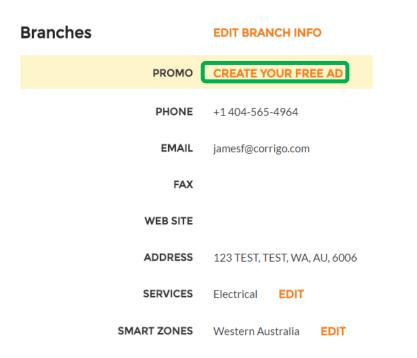
These details will be visible to your connected customers, and this email will be listed as your general email for each of these customers

Edit Branch	Info
NAME	Canada Test Pro
PHONE	450-555-0123
EMAIL	test@Corrigo.com
FAX	
WEB SITE	www.companywebsite.com
STREET	123 West Maple St. Suite 100
STREET 2	
CITY	Montreal
COUNTRY 🕜	Australia
STATE	Quebec •
POSTAL CODE	H1A 5C2
Click "	SAVE" CANCEL SAVE

×

### **PROMO / Create Your Free Ad**

## By clicking on the "CREATE YOUR FREE AD" link, the Create Promo window will appear



Create Promo		
15% off all first-time serv	ice calls and I	products.

## You may use up to 71 characters to display a promotional offer

Click "SAVE" to post your PROMO

You can return to your Company Profile page to update or remove your PROMO at any time

## **Editing Your Services**

	Branches	EDIT BRANCH INFO
In the "SERVICES" section, select the	PROMO	CREATE YOUR FREE AD
specific service or services that your company provides	PHONE	+1 450-555-0123
Your selections help current and	EMAIL	cap2nine@gmail.com
potential clients find you in Corrigo	FAX	
Click on the "EDIT" button and the Edit	WEB SITE	
Services window will appear	ADDRESS	123 TEST, TEST, WA, AU, 6006
	SERVICES	Disaster Recovery
	SMART ZONES	Western Australia EDIT

## **Editing Your Services**

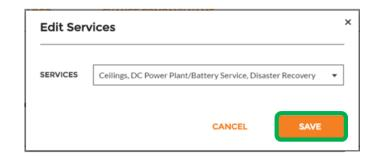
Edit Ser	vices	
SERVICES	Ceilings, DC Power Plant/Battery Service, Disaster Recovery	•
	Awning	•
	Beverage Systems	
	Car Wash Services	
	Carpet	[
	Carpet Cleaning	
	Catering	
	Ceilings	
	Cleaning Supplies	
	CO2 Systems	
	Communications	
	Compactors and Balers	
	Concrete	
	Conveyance	
	Counter	
	DC Power Plant/Battery Service	
	Disaster Recovery	J
	Doors	

Click on the drop down arrow in the "SERVICES" box to view all available services

Place a check to the right of the service you provide

Be sure to select only the services that your company provides as customers will use this information when searching for service providers on the CorrigoPro network

Once you have completed your company's service selections, click "SAVE"



Selecting the correct Smart Zone coverage will ensure your company is visible to customers searching for the services you provide, in the areas where needed

	Branches	EDIT BRANCH INFO
Smart Zones are pre-defined geographic	PROMO	CREATE YOUR FREE AD
areas	PHONE	+1 404-565-4964
Please be sure to select the Smart Zones that match your area of service	EMAIL	jamesf@corrigo.com
	FAX	
To review and edit your Smart Zones, click on the "EDIT" button in the Smart Zones	WEB SITE	
row	ADDRESS	123 TEST, TEST, WA, AU, 6006
This will bring you to the Smart Zones information screen	SERVICES	Electrical EDIT
	SMART ZONES	Western Australia EDIT

#### COMPANY PROFILE

James Favreau 🔻

#### **Corrigo Smart Zones**

#### SELECTING YOUR SMART ZONES

Selecting your Corrigo Smart Zones is simple – just follow the steps below to select your primary zone and any additional zones you need to match your coverage area.

Remember:

- · Your primary Smart Zone (service area) is included in your subscription.
- You can add as many zones as you need to complete your service area. Each additional zone is \$2.50 per month.
- · Each zone can be customized to the county or city level to match your service area

To see an interactive Smart Zone map click HERE

Need Help? Click HERE

Your primary Smart Zone is included with your CorrigoPro Network subscription

BACK NEXT

Click "NEXT" to access the Smart Zones list

) → C(	OMPANY PRO	FILE James Favreau 🕶
Set-U	Jp Smart Zor	nes
Country	Canada	• <b>?</b>
Q		
	Alberta British Columbia Manitoba New Brunswick Newfoundland Aguathuna Anchor Point Aquaforte Arnolds Cove	By clicking on the <b>plus</b> symbol to the left of any state, province or territory, you can drill down to specific cities and townships within the Smart Zone
6	Aspen Cove Avondale Badger Badgers Quay Baie Verte	Click the checkboxes beside all the areas in which you provide service
		Click "NEXT" BACK NEXT

#### You will be prompted to confirm your Smart Zone selections

> COMPANY PROF	ILE	James Favreau 🔻
o		
Corrigo Smart Zon	e Summary	
You selected 2 Smart Zone(s)		
Canada • Manitoba • Newfoundland		
Your primary zone is included with	your subscription plan.	
Click the 'I Agree' button below to	confirm your selection and complete your Smart Zone set-up process.	
	Once your Smart Zone selections match	
	your service area, click "I AGREE"	BACK I AGREE

## **Returning To The CorrigoPro Desktop**

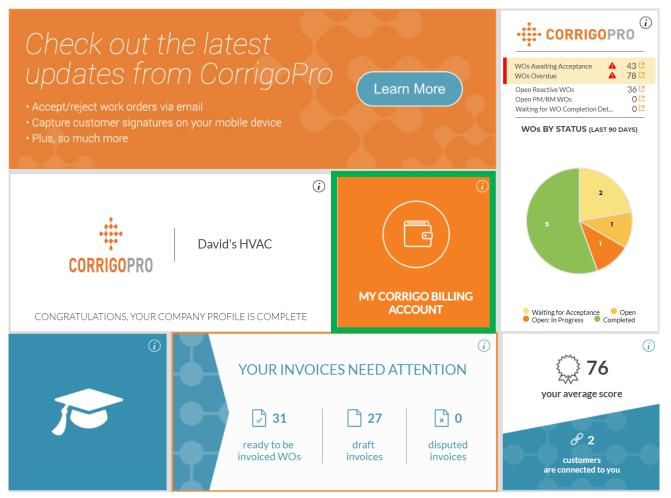
#### With your Smart Zones selected, your Company Profile is now complete!

		James Favreau 🔻
Company Profile		
	Canada Test Pro	
CHANGE COMPANY LOC	CHANGE COMPANY NAME	
TAXPAYER IDENTIFICATION	T beyond to address any and all of our customers' needs. **255 EDIT	
Branches	EDIT BRANCH INFO	
PROMO	CREATE YOUR FREE AD	
PHONE	+1404-565-4964	
EMAIL	jamesf@corrigo.com	
FAX		

You can return to the CorrigoPro Desktop, from any tile, by clicking on the blue "Home" icon at the top of the page

## **The Membership Tile**

Within the Membership tile, you can view your membership details, update your payment method, and review or print your CorrigoPro monthly subscription statements



### **The Membership Tile**

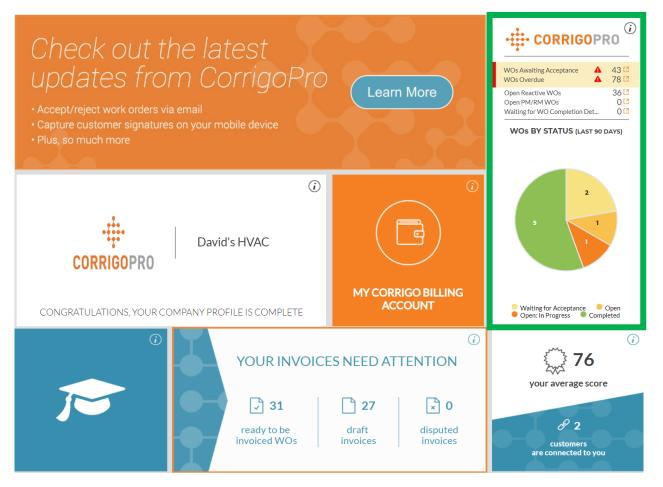
Company Mem	bership Details		
	MEMBERSHIP LEVEL	Standard	VIEW / CHANGE
C	PAYMENT METHOD	Credit Card	VIEW / CHANGE
STANDARD	EMAIL MY INVOICES	Yes	CHANGE
Billing History (last	t 12 months)		
DATE	AMOUNT	ACTION	
	No billing history to display		_

Click on the corresponding link to review or update your membership level, payment method details, and membership invoice email preferences

As always, the blue "Home" icon will return you to your CorrigoPro Desktop

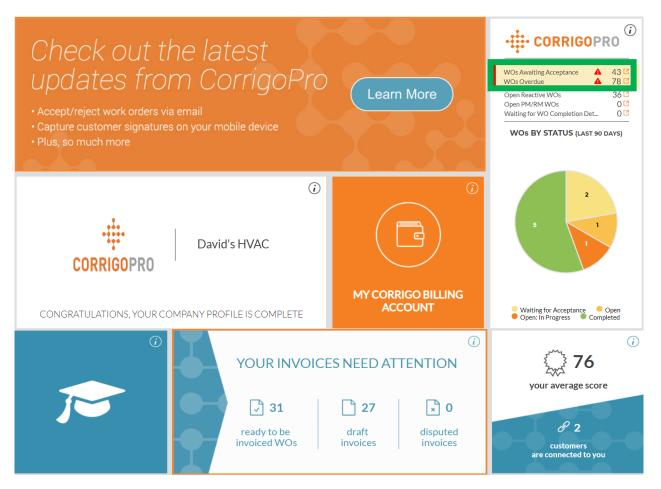
## The CorrigoPro Tile

# To access the CorrigoPro portal from your desktop, click on the CorrigoPro tile



## The CorrigoPro Tile Filters

Click on the desired filter to view work order in a specific status in your desk top portal



## Our Cru

From the Our Cru page you will see all of your invited and connected internal employees

☆ > CORRIGOPRO To invite a new CruMember click on the large, white box O James Fav... Q Search Cru +1 303-525-3640 with the *plus* symbol Filter By CruLeads CruMembers Andrew Davis Caitlin Jockell James Favreau Ω +1678-600-5373 +1678-200-8219 +1 303-525-3640 The "Invite Pro" window will appear CruMemb CruLead CruMembe **Invite Pro** ۵ Rob Sampona Taylor Dove +1770-560-5884 +1770-362-4197 Type invitee phone # CruLead CruMembe CruLead CANCEL INVITE

Enter the employee's mobile phone number

#### Click "INVITE"

By default, the invitee will be invited as a "CruMember", however, you may select to invite them as a "CruLead" A CruLead, typically someone in a leadership or dispatch role, can see all CruChats

A CruMember, typically technicians or field personnel that only need to be included in specific conversations, must be added to a CruChat

## **Our Subcontractors**

By clicking on the "Our Subs" icon, represented by a handshake, you will see all of your invited and connected subcontractors or partner businesses

☆ > CORRIGOPRO			lames Favreau ♥ ● û 💇 🖉 🎄
Q. Search Subs			James Fav +1 303-525-3640 Ordered by: Name (A-2) *
•	Megan's Test Sub +1 913-706-8739 123 test street. Overland Park, VIC 2 450, AU	INVITED T. Fowler's Testing S., 1404-57-2109 thomasf@corrigo.com	Gruereu by. Name (4×2.) ♥

To invite a new Sub, click on the large, white box with the orange *plus* symbol

This will bring up the "Add Subs" window

Add Subs		×
Enter your sub's company nar	ne and/or phone number and press SEARCH	
COMPANY NAME	Dave's HVAC	
PHONE NUMBER	804-555-8865	
	SEARC	

This will initiate a search of the CorrigoPro system to see if your Sub is already connected to Corrigo Enter the Sub's company name and mobile phone number Then click "SEARCH"

## **Our Subs: Inviting your subs**

## If your Sub's company is not found, then simply click "INVITE COMPANY"

We're Sorry,	×
Your searched Company does not appear to be a member of the CorrigoPro yet.	
SEARCH AGAIN INVITE COMPANY	

Enter the Sub's company name, email address and mobile phone number

You may send a personalized message to your Sub or send the invite with no message Click "SEND INVITE" to invite your Sub

#### The "Invite Subs" window will appear

	nvite Subs
Il phone # where the invite will be sent to.	pecify the company name, e
e's HVAC	COMPANY NAME
sub@Corrigo.com	EMAIL
555-8865	PHONE NUMBER
pecify the phone number, please make at this is a cell phone number enabled ve text messages. The invite will be rough text.	
se connect with me on the goPro Network.	MESSAGE (160 CHARACTERS MAX)
characters	
goPro Network.	

### **Our Customers**

The next icon is a circle with a silhouette, clicking here will bring you to your "Our Customers" page where you can manage and view your invited and connected customers

☆ > CORRIGOPRO			James Favreau ▼
Search Customers  Filter By Active Users			James Fav +1 303-525-3640
			Ordered by: Name (A-Z) 🔻
•	APAC PRO	🕅 Stage IAC	

To invite a non-Corrigo customer to connect, click on the large, white box with the orange **plus** symbol

The "Invite Customer" window will appear

Invite Customer		>
Type invitee phone #		
	CANCEL	INVITE

Enter your customer's mobile phone number and then click "INVITE"

### **Our Customers**

Since CorrigoPro is designed to be used by anyone needing a service provider, you can invite all of your customers to connect with you

CORRIGOPRO			James Favreau 👻
Q Search Customers Filter By Active Users			⊖ James Fav +1 303-525-3640
+	APAC PRO	Stage IAC	Ordered by: Name (A-Z) ▼ INVITED +1 807-555-6421

Once invited, your customer will receive a text message with instructions on connecting with you via mobile app You will also see a new box appear on the Our Customers page with their information and "INVITED" as their status

### **CruChats**

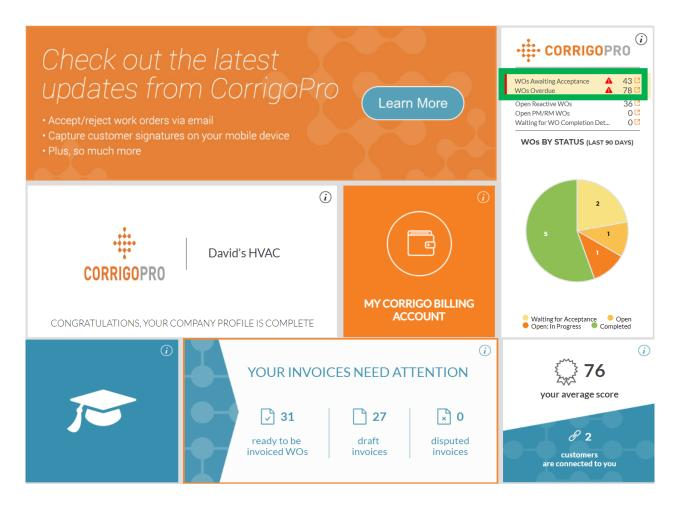
#### The last icon, which is represented by a speech bubble, is the "CruChats" icon

Search Chats Status: Any V WO State: Any Complete By. Any MORE   MORE Pames Fav 1303-522-5600 Ordered by: Last Activity Date V Intermediate State Hill, NSW 12650 APAC PRO Ist William St, Melbourne, VIC 3000, New WO#IAG0100084 waiting for your attention APAC PRO Ist Vor IAGO460001 waiting for your attention APAC PRO Ist Bath Lane, Ballarat, VIC 3300, AU New WO#IAG0020003 waiting for your attention APAC PRO Ist APAC PRO Ist Bath Lane, Sallarat, VIC 3300, AU New WO#ITEST100142 waiting for your attention Stage ILIG New WO#ITEST100142 waiting for your attention Ist Bath Lane, Sallarat, VIC 330, AU Ist Bath Lane, Sallarat, VIC 330, AU New WO#ITEST100142 waiting for your attention Ist Bath Lane, Sallarat, VIC 330, AU Ist Bath Lane,	☆ > CORRIGOPRO		James Favreau •
APAC PRO     IB1 William St, Melbourne, VIC 3000,     APAC PRO     APAC PRO	C Search Chats	Any ▼ Complete By: Any ▼	+1 303-525-3640 - Ordered by: Last Activity Date
APAC PRO     d-14 Castle St, Castle Hill, NSW 1765,     APAC PRO     APAC PRO     APAC PRO     APAC PRO     APAC PRO     APAC PRO     Stage IAG     Stage IAG     Stage IAG     Stage IAG     New WO#TEST100142 waiting for your attention     New WO#TEST100142 waiting for your attention	181 William St, Melbourne, VIC 3000, New		The Accord Concerns Filling
APAC PRO     1-3 Bath Lane, Ballarat, VIC 3350, AU     New WO#IAG0020003 waiting for your attention     APAC PRO     Stage IAG     Stage IAG     Stage St, All Floors, Sydney,     New WO#TEST100142 waiting for your attention     New WO#TEST100142 waiting for your attention	6-14 Castle St, Castle Hill, NSW 1765, AU		WORLAG0460001 PROJECT Friday
Stage IAG     Stage IAG     Stage IAG     New WO#TEST100142 waiting for your attention     New WO#TEST100142 waiting for your attention	1-3 Bath Lane, Ballarat, VIC 3350, AU New		WO# IAG0020003 HICH 03/03/2017
	388 George St, All Floors, Sydney, New NSW 2000, AU		WO9 TEST100142 STANDARD 03/01/2017

Using the search and filter options from your CruChats page, you can review, filter, and access all of your CruChats and work orders

### **Congratulations!**

You can now navigate and manage all of the tiles in the CorrigoPro Desktop portal



# Questions

Contact Corrigo via phone or online:

https://corrigopro.com/contactus/